JPOITEL

24V Single-Lamp Single-Cut High-Lumen Bare Strip Data Sheet



- product new ID design, special LED customiza on
- Uniform light emission, easy installa on, reliable quality
- ERP spectral dassifica on, single BIN shipment, high cost-e ec veness
- Single-end power supply 5M
- Waterproof grade IP20
 5 years warranty

Technologies

• ON/OFF

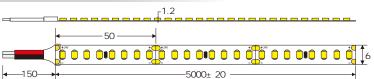
Applica o

• This product is suitable for home decora on: engineering projects, buildings, hotels, shopping malls, indirect ligh ng, dark slot ligh ng, decora ve ligh ng and other purposes.

Color Op ons



Dimensions



Beam Angle



JPOITEL

Product Specifca ons

P/N	LED Quan ty	CCT K	CRI	LEDS/m	LUMENS	Vf.	Current (mA/M)	Power (W/M)	Cut Length (MM)	Max Run (M)
RL-FV2406120283506-940	2835	2700	80/90	120	400	24	250	6	50	5
		3000			400					
		4000			400					
		6500			400					

Other Specifica ons

Protection grade	IP20
Working temperature (°C)	-25~+60
Standard length (°C)	-25~+70
Maximum cascade length(m)	5
Maximum cascade length (m)	5
weight	/

Remark

• The test environment temperature is 25±2°C;

• The above data are typical values, the actual parameters of the product may be di erent from the typical data; the data is subject to change without no ce;

• The above "/" means that this parameter is not required for the time being.

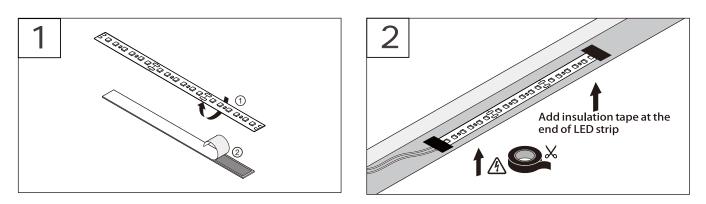
Applied Standards



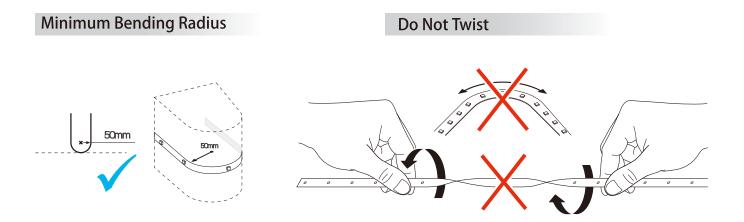
2025 Relight TECHNOLOGIES.ALL RIGHTS RESERVED

JHOILIER

Installa on

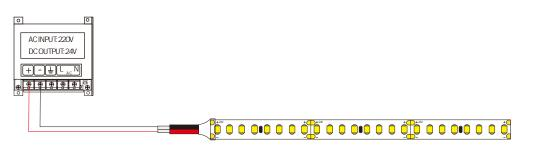


Do's and Don'ts



Schematic diagram of electrical connection

Monochrome temperature wiring diagram 1: Power + lamp belt connec on mode




www.relight-tech.com

2025 Relight TECHNOLOGIES ALL RIGHTS RESERVED

JHOILIER

Package



Reel

Quan typer roll (m)

5

Quan typercase (m)

200



Total weight (Kg)

20

Electrostatic bag

Outer box dimensions (mm)

Width

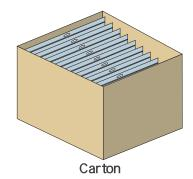
550

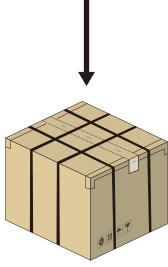
Height

240

Length

550





Packing completed

Note : The above-men oned packaging quan ty and weight are only for the packaging method shown in the figure. There will be di erences in the number and weight of packaging for other packaging methods, and the actual product shall prevail.

```
www.relight-tech.com
```

```
2025 Relight TECHNOLOGIES ALL RIGHTS RESERVED
```

Relight Technology Co., Ltd

Common product faults and their troubleshoo ng methods

Fault Phenomena	Possible Causes	Troubleshoo ng Methods			
	1. Mains power failure	Power on			
All lightso	2. Open circuit or short circuit at switching power supply output triggering auto-protec on	Troubleshoot and restore power			
	3. Reverse polarity at LED strip power input	Check wire connec on status to ensure correct polarity			
Par al lightso	1.Par al switching power supply failure	Inspect power supply system and resolve faults			
	2 Wiring error in par al LED strip drouits				
	3. Reverse polarity in par al LED strips	Correct wiring			
LED uneven brightness or insu dent brightness	1. Power supply overload	Replace with higher-power supply according to load			
	2. Excessive line loss in switching power drouits or significant line loss discrepancies	Maintain LED strip opera ng voltage within ±5% of rated voltage 1. Shorten power cable length between power supply and LED strip or use larger gauge wires; 2. Ensure number of LED strips per circuit max allowed cascading quan ty and keep cascading quan essimilar per circuit).			
	3. Excessive serial connec on of LED strips	Adjust LED strip quan typer power branch to meet max allowed cascading requirements per circuit			
LED flickering	1. Poor contact at connec on points	Iden fy and resolve poor contact points			
	2.Switching power supply malfunc on	Replace switching power supply			



- If the external flexible cable of this product is damaged, the cable must be replaced by the manufacturer or similarly qualified personnel to prevent hazards.

- For specific installa on arrangements and precau ons, refer to the product user manual.
- Data in this specifica on is based on standard products. Actual delivered products may vary, subject to physical measurements.
- All product diagrams in this specifica on are schema c diagrams Actual delivered products may dier, subject to physical objects
- Technical modifica onsmay be implemented without prior no ce.
- Shenzhen Meishang Ligh ng Co., Ltd. reserves the final interpreta on rights of this manual.

Specialized LED Strip Manufacturer

Shenzhen Relight Technology Co.,Ltd

6 th Floor, Building A, Guancheng Industrial Park, Gongming Town, Guangming District, Shenzhen, China

Tel: 86 0755 3369 1713 Web: www.relight-tech.com E-mail: Sales@relight-tech.com