2835 140D High-Lumen Bare Strip Data Sheet



- Product newID design, simple aesthe cs, premium texture
- Uniform light emission, easy installa on, reliable quality
- ERP spectral dassifica on, single BIN shipment, high cost-e ec veness
- Per-lamp power supply, 5IM
- Waterproof grade IP20
- 5 years warranty

Technologies

• ON/OFF

Applica on

• This product is suitable for home decora on: engineering projects, large buildings, hotels, shopping malls, indirect ligh ng, recessed ligh ng, decora ve ligh ng and other applica ons.

Color Op ons

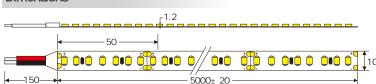












Beam Angle



WWW.relight-tech.com 2005 Relight TECHNOLOGIES ALL RIGHTS RESERVED



Product Specifica ons

P/N	LED Quan ty	CCT	CRI	LEDS/m	LUMENS (Im/m)	Vf.	Current (mA/M)	Power (W/M)	Cut Length (MM)	Max Run (M)
RL-FV2410140283510-830	2835	2700	80/90	140	1300	24	416	10	50	5
		3000			1300					
		4000			1400					
		6500			1400					

Other Specifica ons

Protection grade	IP20
Working temperature (℃)	-25~+60
Standard length (℃)	-25~+70
Maximum cascade length(m)	5
Maximum cascade length (m)	5
weight	/

Remark

- The test environment temperature is 25±2°C;
- The above data are typical values, the actual parameters of the product may be dierent from the typical data; the data is subject to change without no ce;
- The above "/" means that this parameter is not required for the time being.

Applied Standards











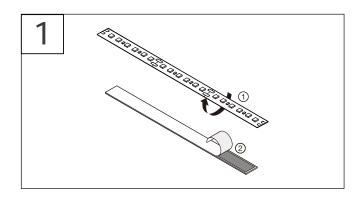


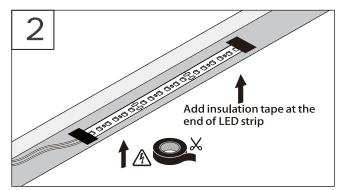


WWW.relight-tech.com 2005 Relight TECHNOLOGIES ALL RIGHTIS RESERVED

ZELIGHL

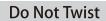
Installa on

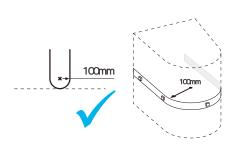


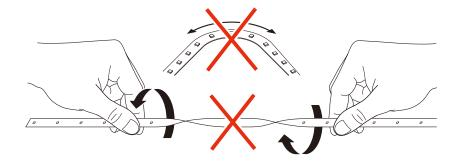


Do's and Don'ts

Minimum Bending Radius

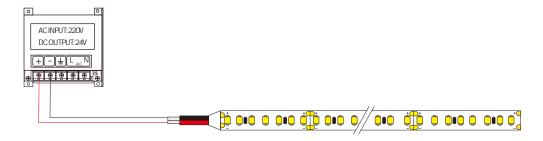






Schematic diagram of electrical connection

Monochrome temperature wiring diagram 1: Power + lamp belt connec on mode



WWW.relight-tech.com 2005Relight TECHNOLOGIES ALL RIGHTS RESERVED

ZELIGHL

Package



Quan typerroll (m)	Quan typercase (m)	Total welght (Kg)	Outer box dimensions (mm)		
			Length	Width	Helght
5	200	20	550	550	240



Packing completed

Note: The above-men oned packaging quanty and weight are only for the packaging method shown in the figure. There will be dierences in the number and weight of packaging for other packaging methods, and the actual product shall prevail.

WWW.relight-tech.com 2025 Relight TECHNOLOGIES ALL RIGHTS RESERVED



Common product faults and their troubleshoo ng methods

Fault Phenomena	Possible Causes	Troubleshoo ng Methods		
All lightso	1. Mains power failure	Power on		
	2 Open drouit or short drouit at switching power supply output triggering auto-protec on	Troubleshoot and restore power		
	3. Reverse polarity at LED strip power input	Check wire connec on status to ensure correct polarity		
Par al lightso	1.Par al switching power supply failure	Inspect power supply system and resolve faults		
	2 Wiring error in par al LED strip drouits			
	3. Reverse polarity in par al LED strips	Correct wiring		
LED uneven brightness or insu dent brightness	1. Power supply overload	Replace with higher-power supply according to load		
	2. Excessive line loss in switching power drouits or significant line loss discrepandes	Maintain LED strip opera ng voltage within ±5% of rated voltage 1. Shorten power cable length between power supply and LED strip or use larger gauge wires; 2. Ensure number of LED strips per drouit max allowed cascading quan ty and keep cascading quan es similar per drouit).		
	3. Excessive serial connec on of LED strips	Adjust LED strip quan typer power branch to meet max allowed cascading requirements per drouit		
LED flickering	1. Poor contact at connec on points	Iden fy and resolve poor contact points		
	2.9witching power supply malfunc on	Replace switching power supply		



- If the external flexible cable of this product is damaged, the cable must be replaced by the manufacturer or similarly qualified personnel to prevent hazards.
- For specific installa on arrangements and precau ons, refer to the product user manual.
- Data in this specifica on is based on standard products. Actual delivered products may vary, subject to physical measurements.
- All product diagrams in this specifica on are schema c diagrams. Actual delivered products may dier, subject to physical objects
- Technical modifica ons may be implemented without prior no ce.
- Shenzhen Meishang Ligh ng Co., Ltd. reserves the final interpreta on rights of this manual.



Tel: 86 0755 3369 1713

Web: www.relight-tech.com

E-mail: Sales@relight-tech.com

Shenzhen Relight Technology Co.,Ltd